

## **SUMMER HOLIDAYS**

**HOMEWORK** 

CLASS-III

**SESSION: 2024-25** 



Dear Students,

As we embark on the summer vacation, let us remember the importance of staying active and engaged, especially during these times when our routines have been disrupted. Holiday homework plays a crucial role in keeping our minds sharp and our skills polished. It is an opportunity for you to work independently, showcase your talents, and earn recognition for your efforts. Let's make the most of this time by embracing learning and growth. We wish you a fulfilling and enjoyable vacation ahead!

Remember, good habits and manners are the building blocks of a successful life. Practice kindness, gratitude, and respect towards others. Simple gestures like saying "please," "thank you," "excuse me," and "sorry" can make a big difference in how we interact with each other. Let us also be mindful of our hygiene habits, such as brushing our teeth regularly, keeping ourselves and our surroundings clean, and conserving resources like water and electricity. By cultivating these habits, we not only improve our own lives but also contribute to a better world around us.

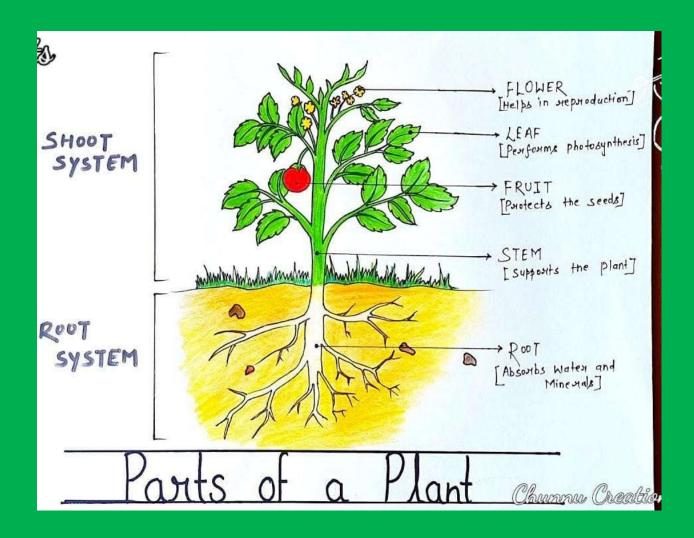
# Wishing you all a safe, healthy, and rewarding vacation!

### Science

Activity 1 - Draw neat and clean well labelled diagram of a plant on scrap book .

Do with the help of given link –

https://youtu.be/WsnNIDrmBFM?si= BYu7cGfGkrkwQ9J






Activity 1 :- Make a project on Articles - 'a' and 'an' with the help of given link.

### https://youtu.be/2Ghx6MPnGt8?si=fTPBUHR-dBoCdrtu



# Hindi

निम्नलिखित स्वतंत्रता सेनानियों के जीवन के बारे में सूचनाओं को एकत्र कर पांच पंक्तियाँ लिखे



सरबार वल्लभभाई पटेल	

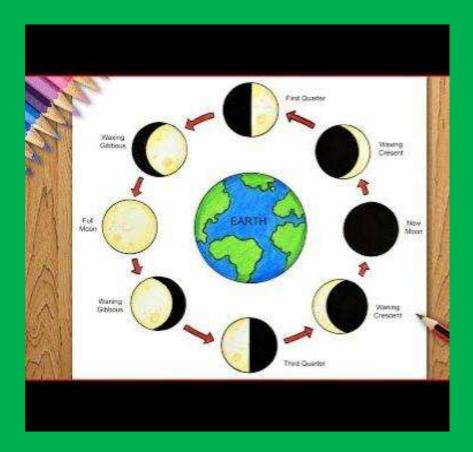
•					
•_					
•_					
•_					

•				
•				
•				
•				

# **Social Studies**

Observe the shape of Moon for few days. What do you see?Draw the different shapes in your notebook with the help of following link-

### https://youtu.be/6zHZInECENw?si=rOQ5LJeiFpN82VPa



# MATHS

### 1.Saturday Market Adventures-

On a Saturday morning, you and your parents would embark on a delightful journey to the local market. As you stroll through the market, make the choice of fruits and vegetables you want to buy. Note down the quantity of each item bought and the price in your notebook as per the table given on the next page.

Fill the table given below on the basis of the data collected Fruits/ Quantity Vegetables bought NOTE- Students will make the above table in their Maths Notebook. ROHAN'S MARKET **ADVENTURE** · Roban also went on a market adventure. Now help Roban in solving some fun question FRUITS BOUGHT | PRICE/kg QUANTITY PEACH MANGO 2 5 kg WATERMELON 2 kg Q-1 Answer the following questions. Al Who bought note margine? Rohan or you.

Ill Which trust did Rohan buy in the maximum quantity, xampure it with the trust you bought in
maximum quantity using C.3 or 8 sign.

C.) The price of materialon in R. 65. What is the place value of 6 in 65.

Di Compilete the series by slapping 25 beginning from the cost of peach.

El Wrist the marker that comes before the price of mange.

IN. 1001. F) Write the number that comes after the price of waterm NOTE- Students will do the above questions in their Maths Norwook

### **English**

- 1- Reading and writing
  - Read 1 page daily from book.
  - Write 5 pages of handwriting .
- 2- Do worksheet work on worksheet book:-
- •Worksheet 1 (part A,B) and worksheet 2 (part A,B,C) of ch-1 (pg-1,2)
  - Worksheet 2 (part A,B,C) of ch-2 (pg-4).
  - •Worksheet 2 (part A,B,C) of ch-3 (pg-6).
  - •Worksheet 2 (part A,B) of ch-4 (pg-8).
- 3 Learn Chapter 2 and 3 full & Application Remission of fine .

### Hindi

- 1. पांच पेज सुलेख लिखो।
- 2. प्रातः कौन सा पक्षी हमें अपनी आवाज से जगाता है ? उसका चित्र बनाकर उसमें रंग भरो तथा उसे पर दो वाक्य लिखो।
- 3. 1 से 60 तक गिनती को हिंदी के शब्दों में लिखो।


प्र 4 एक वर्ष में कितनी ऋतुएं होती हैं ? प्रत्येक ऋतु में मनाए जाने वाले भारतीय त्योहारों के नाम अपनी पुस्तिका में लिखो।

Learn Lesson-3 and 4.

### **Maths**

- 1. Prepare a table book for 1 to 15.
- 2. Do 10 sums of addition and 10 sums of subtraction on Notebook.
- 3. Write the number of days in each month and classify them as even or odd month in your Notebook. (Eg May-31 Odd Month)

4



#### 5. Do any one:

- a. Make a bookmark of any one table from 12 to 15.
- b. Make a chart on Roman Numbers (1 to 39)
- c. Make a working model on even and odd numbers.
- 6. Revise the whole syllabus done in the class.

### **Science**

Q1. How do you think blind people recognize people and things around them?

#### SAMPLE

#### RECYCLE LOG

Items	Action

### HERBARIUM



#### **ACTIVITY 2:**

#### HERBARIUM

Make a herbarium by collecting leaves of different size, colour and shape. Dry them out in an old newspaper and paste them beautifully in EVS notebook. Try to include at least 5 medicinal plants. (Total 8 leaves)

Use the given link for reference: https://youtu.be/TWOhP5IAgWU

### LEARNING OUTCOMES:

Learners will learn to identify the unique features (ex. shape, texture, colour, aroma) of leaves and differentiate them.

#### COMPETENCY BUILT:

The activity will enable the learners to think creatively. Enable them to observe different parts of a plant.

THE TRUNK OF THE SKIND IN

Q3.Read and revise the first four chapters and write 20 difficult words from chapters.

Learn Lesson-3&4.

### S.St.

Label the following on map:

- A) States and Union territories on Indian political map.
- B) Continents and Ocean on world map.
- C) Neighbouring countries of India on political map of India.

Learn lesson-3 & 4.

## Punjabi

Creative work

1ੳ ਤੋਂ ੜ ਤੋਂ ਚਿੱਤਰ ਬਣਾ ਕਰ ਉਸਦਾ ਪਹਿਲਾ ਅੱਖਰ ਲਿਖੋ

(पे से इ तक चित्र बनाकर उनका पहला अक्षर लिखें) , write in notebook.

• Writing skill write in notebook

- 1. ੳ ਤੋਂ ੜ 5 ਵਾਰ ਲਿਖੋ।.
- 2. ( रि से इ पांच बार लिखो)

## Computer

- Q.1 Draw a picture of keyboard on a A4 size drawing sheet.
- Q.2 Paste the pictures of computer devices like input, output and storage devices on a scrap book.